Artcoustic

SL EVOLVE 2-1

The SL Evolve 2-1 is a very flexible loudspeaker, designed for use in smaller rooms for home cinema or HiFi, as well as for multi-room applications in kitchens, bedrooms, studies, etc.

Operating Range: 70 Hz (-3 dB) to 40 kHz

Sensitivity: 91 dB

Maximum Power Handling: 60 Watt Impedance: 4 ohms nominal Average Peak SPL: 111 dB

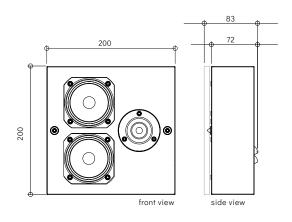
Weight: 2.4 kg

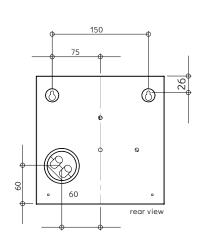
Dimensions: H: 200 W: 200 D: 72 mm Cabinet: Black, White, RAL, NCS

Screen: Black, White, RAL, NCS, Artcoustic Art Gallery



$\begin{array}{c} {\sf SCHEMATICS} \\ {\sf dimensions} \ {\sf are} \ {\sf in} \ {\sf mm} \end{array}$



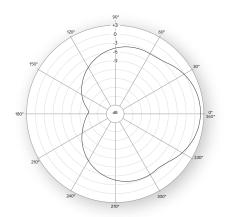


POLAR RESPONSE

horizontal polar response 1m



vertical polar response 1m



3D polar response 1m

